Technical sheet:

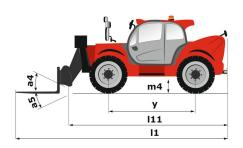
MT 1840



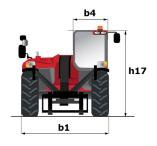


	MT 1840 - Created on December 20, 2021 at 7:38:	20 PM U
Capacities	Metric	
Max. capacity	4000 kg	
Max. lifting height	17.55 m	
Max. outreach	r1 13.08 m	
Breakout force with bucket	7766 daN	
Weight and dimensions	7700 daix	
	111	
Overall length to carriage	l11 6.27 m	
Overall width	b1 2.42 m	
Overall height	h17 2.50 m	
Wheelbase	y 3.07 mm	
Ground clearance	m4 0.37 m	
Overall cab width	b4 0.89 m	
Tilt-up angle	a4 12 °	
Tilt-down angle	a5 114°	
External turning radius (over tyres)	Wa1 4.01 m	
Unladen weight (with forks)	11870 kg	
Tyres type	Pneumatic	
Standard tyres	Alliance 400/80 - 24 - 162A8	
Forks length / width / section	I / e / s 1200 mm x 125 mm / 45 mm	
Performances		
Lifting	16 s	
Lowering	12 s	
Extension	16 s	
Retraction	13 s	
Crowd	4 s	
Dump	4 s	
Engine		
Engine brand	Perkins	
Engine nom	Stage IV / Tier 4 Final	
Engine model	854F-E34TA	
Number of cylinders / Capacity of cylinders	4 - 3400 cm ³	
I.C. Engine power rating - Power (kW)	100 Hp / 75 kW	
Max. torque / Engine rotation	430 Nm @ 1400 rpm	
Drawbar pull (Laden)	6680 daN	
Transmission		
Transmission type	Torque Converter	
Number of gears (forward / reverse)	4 / 4	
Max. travel speed	24.90 km/h	
Parking brake	Automatic parking brake	
Service brake	Oil-immersed multi-discs braking on front &	rear axle
Hydraulics		
Hydraulic pump type	Gear pump	
Hydraulic flow / Pressure	167 l/min / 270 bar	
Tank capacities		
Engine oil	7.50	
Hydraulic oil	1351	
Fuel tank	140 l	
DEF tank capacity	21.60	
	21.601	
Noise and vibration	70.10(1)	
Noise at driving position (LpA)	78 dB(A)	
Noise to environment (LwA)	103 dB(A)	
Vibration on hands/arms	< 2.50 m/s ²	
Miscellaneous		
Steering wheels (front / rear)	2/2	
Drive wheels (front / rear)	2/2	
Safety / Safety cab homologation	Standard EN 15000 / ROPS - FOPS cab (le	vel 2)
Controls	JSM	

MT 1840 - Dimensional drawing

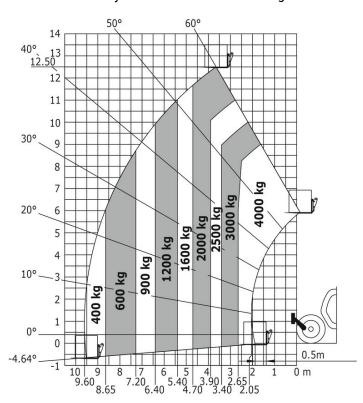




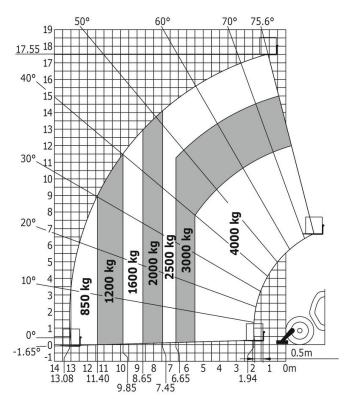


MT 1840 - Load chart

Machine on tyres with forks - with levelling Metric



Machine on stabilizers with forks Metric







Siège Social 430 rue de l'Aubinière - 44150 Ancenis Cedex - France Tel: +33(0)2 40 09 10 11 - Fax: +33 (0)2 40 09 10 97 www.manitou.com



This brochure describes versions and configuration options for Manitou products which may be fitted with different equipment. The equipment described in this brochure may be standard, optional or not available depending on version. Manitou reserves the right to change the specifications shown and described at any time and without prior warning. The manufacturer is not liable for the specifications given. For more information, contact your Manitou dealer. Non-contractual document. Product descriptions may differ from actual products. List of specifications is not comprehensive. The logos and visual identity of the company are the property of Manitou and may not be used without authorisation. All rights reserved. The photos and diagrams contained in thisbrochure are provided for information only.

MANITOU BF SA - Limited company with board of directors - Share capital: 39,668,399 euros - 857 802 508 RCS Nantes